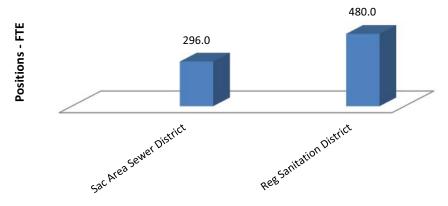
# SANITATION DISTRICTS AGENCY

## TABLE OF CONTENTS

	<b>BUDGET UNIT</b>	<u>Page</u>
Introduction		I-3
SACRAMENTO AREA SEWER DISTRICT	3005000	I-6
SACRAMENTO REGIONAL COUNTY SANITATION DISTRICT - SUMMARY	3028000	I-10
SACRAMENTO REGIONAL COUNTY SANITATION DISTRICT - OPERATIONS.	3028000	I-14
DEPARTMENT OF INTERNAL SERVICES3028500/ 3028510	0/ 3028650/ 3028660	I-16
DEPARTMENT OF POLICY AND PLANNING	. 3028410/ 3028440	I-18
OFFICE OF DISTRICTS' FINANCE	3028600	I-20
Office of Public Affairs	3028670	I-21

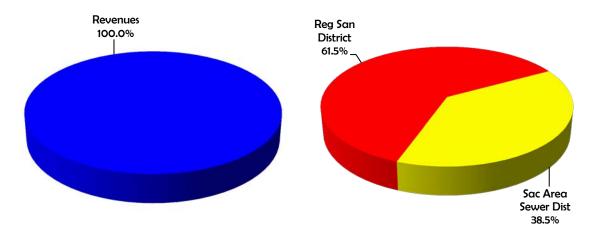


# **Staffing Trend**



# **Financing Sources**

# **Financing Uses**



#### Introduction

The mission of the Sanitation Districts Agency (SDA) is to protect and enhance public health and the environment through safe collection, conveyance and treatment of wastewater in the Sacramento region. The Agency provides the staffing and labor to oversee and carryout the goals and missions of the Sacramento Area Sewer District (SASD) and the Sacramento Regional County Sanitation District (SRCSD), including the operation of the Sacramento Regional Wastewater Treatment Plant (SRWTP).

The Agency consists of five departments whose directors are responsible for the day to day activities to operate and maintain more than 3,000 miles of mainline pipe, 1,400 miles of lower lateral pipe, 117 pump stations, 169 miles of interceptor pipelines, and the SRWTP. The Directors also oversee the master planning process and the plan, design, and construction of capital projects that are not included in the County's budget but in a separate budget document for SASD and SRCSD, respectively. The following departments report directly to the Agency:

**Sacramento Regional County Sanitation District Operations** – Provides wastewater conveyance, treatment and disposal for residents in the Sacramento Region. This department also operates and maintains an interconnected system of interceptor pipelines, pump stations and the SRWTP.

**Policy and Planning** – Monitors and directly engages in the regulatory process; advocates on federal and state issues; and works with regulatory agencies to develop permits for both SRCSD and SASD. The Department also evaluates life cycle costs to ensure current and future facilities are sustainable; administers a pretreatment program and local permit programs, new user investigations and initial permitting; and conducts incident response for suspected or actual illegal discharges of wastewater to the collection system, interceptor or treatment plant.

**Internal Services** – Provides administrative services and support to both SRCSD and SASD in the areas of; fiscal; administration; payroll and personnel; information technology; records management; training; real estate; purchasing and stores.

**Districts Finance** – Provides financial oversight and support to both SRCSD and SASD; prepares Comprehensive Annual Financial Reports and other financial reports; issues bonds and manages the related debt service; sets rates and fees; reviews and monitors agency budgets; and develops financial policies and procedures.

**Public Affairs** – Provides communications support to SRCSD and SASD for public outreach, print and web-based materials for both internal and external audiences, media relations, education programs, communications counsel and training, public meeting coordination, event management and strategic planning.

**Sacramento Area Sewer District Operations** – Provides sewer services to build, operate and, maintain the system of piping and pump stations that collect and convey wastewater from homes and businesses to the SRWTP.

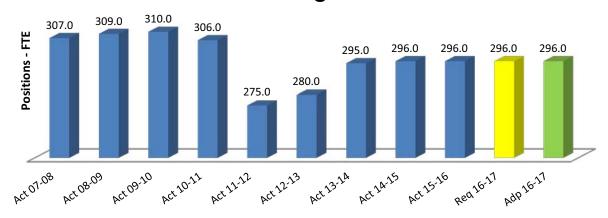
## INTRODUCTION

Fund	Fund Center	Department	Requirements	Financing	Net Cost	Positions
267A	3005000	Sacramento Area Sewer District	\$39,071,504	\$39,071,504	\$0	296.0
261A	3028000	Regional Sanitation District	62,463,969	62,463,969	0	480.0
		TOTAL	\$101,535,473	\$101,535,473	\$0	776.0

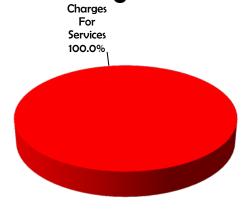
# DEPARTMENTAL STRUCTURE PRABHAKAR SOMAVARAPU, Agency Administrator



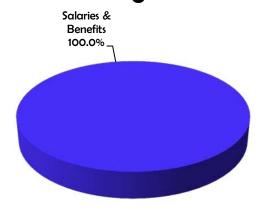
## **Staffing Trend**



**Financing Sources** 



**Financing Uses** 



	Summar	у			
Classification	2014-15 Actual	2015-16 Actual	2015-16 Adopted	2016-17 Recommend	2016-17 Adopted by the Board of Supervisors
1	2	3	4	5	6
Total Requirements	35,553,850	35,952,399	36,902,781	39,071,504	39,071,504
Total Financing	35,553,850	35,952,399	36,902,781	39,071,504	39,071,504
Net Cost	-	-	-	-	
Positions	296.0	296.0	296.0	296.0	296.0

#### PROGRAM DESCRIPTION:

- The Department of Sacramento Area Sewer District (SASD) Operations of the Sanitation Districts Agency provides staffing to support and carryout the mission and goals of the SASD.
- The Sacramento Area Sewer District (SASD) is governed by a Board of Directors comprised of the Sacramento County Board of Supervisors and one representative each from the cities of Citrus Heights, Elk Grove, Folsom, Rancho Cordova, and Sacramento.
- Due to the increase in the number of seats to the District's Board of Directors from member jurisdictions, the Board is no longer a blended component of Sacramento County. As such, the county budget document reflects only the salary and benefit appropriations of the SASD budget. All other appropriations are reflected in a separate SASD budget document.

#### MISSION:

To efficiently collect sewage from homes and businesses within the Sacramento area.

#### STAFFING LEVEL CHANGES FOR 2016-17:

• The following 27.0 FTE positions were added following the 2015-16 Budget Adoption through June 30, 2016:

	Total	27.0
Sanitation District Maintenance and Operations Technician		<u>12.0</u>
Sanitation District Maintenance and Operations Supervisor		5.0
Sanitation District Maintenance and Operations Assistant		10.0

• The following 27.0 FTE positions were deleted following the 2015-16 Budget Adoption through June 30, 2016:

Total	27.0
Underground Construction and Maintenance Supervisor	5.0
Underground Construction and Maintenance Specialist	12.0
Assistant Underground Construction and Maintenance Specialist	10.0

### STAFFING LEVEL CHANGES FOR 2016-17 (CONT.):

• The following 12.0 FTE positions were added as part of the 2016-17 Approved Recommended and Adopted Budgets (this includes any position additions approved between hearings):

Total	12.0
Sanitation District Maintenance and Operations Senior Technician	. <u>5.0</u>
Sanitation District Maintenance and Operations Technician	4.0
Sanitation District Maintenance and Operations Assistant	. 3.0

 The following 12.0 FTE positions were deleted as part of the 2016-17 Approved Recommended and Adopted Budgets (this includes any position deletions approved between hearings):

	Total	12.0
Assistant Underground Construction and Maintenance Specialist		<u>3.0</u>
Sanitation District Maintenance and Operations Technician		4.0
Underground Construction and Maintenance Specialist		4.0
Underground Construction and Maintenance Supervisor		1.0

**State Controller Schedule** Schedule 15 **County of Sacramento** County Budget Act Special Districts and Other Agencies Financing Sources and Uses by Budget Unit by Object January 2010 Fiscal Year 2016-17 3005000 - Sacramento Area Sewer Operations 267A - SACRAMENTO AREA SEWER DISTRICT 2016-17 2015-16 **Detail by Revenue Category** 2014-15 2015-16 2016-17 Adopted by and Expenditure Object Actual Actual Adopted Recommended the Board of Supervisors 39,071,504 Charges for Services 35,553,850 \$ 35,952,399 \$ 36,902,781 \$ 39,071,504 \$ Total Revenue \$ 35,553,850 \$ 36,902,781 \$ 39,071,504 \$ 35,952,399 \$ 39,071,504 35,553,850 \$ Salaries & Benefits 35,952,399 \$ 36,902,781 \$ 39,071,504 \$ 39,071,504 Total Financing Uses \$ 35,553,850 \$ 35,952,399 \$ 36,902,781 \$ 39,071,504 \$ 39,071,504 Total Expenditures/Appropriations \$ 35,553,850 \$ 35,952,399 \$ 36,902,781 \$ 39,071,504 \$ 39,071,504 Net Cost \$ 296.0 296.0 296.0 296.0 296.0 Positions

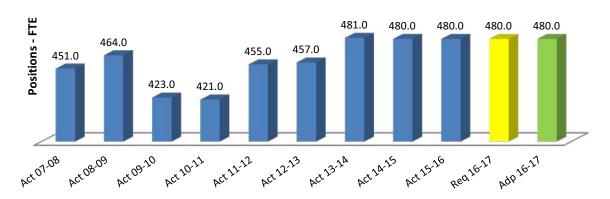
#### 2016-17 PROGRAM INFORMATION

	Appropriations Reimbursement	s Federal Revenues	State Revenues	Realignment	Pro 172	Fees	Other Revenues	Carryover	Net Cost	Positions	Vehicle
FUNDED											
Program No. and Title	: <u>001</u> <u>SASD - Sanitatio</u>	n Services S	<u>Support</u>								
	39,071,504 0	0	0	0	0	39,071,504	0	0	0	296.0	0
Program Type:	Mandated										
Countywide Priority:	1 Flexible Mandat	ed Countywi	ide/Municij	oal or Financia	ıl Obligati	ons					
Strategic Objective:	PS2 - Keep the commi	unity safe fro	m environn	nental hazards	and natur	al disasters	1				
Program Description:	Provide sanitation suppo	ort services to	the Distric	ct so that the h	ealth and	environme	nt of the Sa	cramento co	ommunity i	s protecte	ed
FUNDED	39,071,504 0			. 0						<b>0</b> 296.	0 0

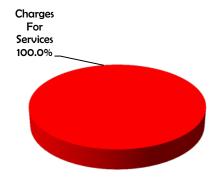
# DEPARTMENTAL STRUCTURE RUBEN ROBLES, Director



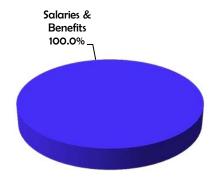
# **Staffing Trend**



# **Financing Sources**



## **Financing Uses**



	Summar	у				
Classification	2014-15 Actual	2015-16 Actual	2015-16 Adopted	2016-17 Recommend	2016-17 Adopted by the Board o Supervisors	
1	2	3	4	5	6	
Total Requirements	58,170,310	58,590,670	59,775,554	62,463,969	62,463,969	
Total Financing	58,170,310	58,590,670	59,775,554	62,463,969	62,463,969	
Net Cost	-	-	-	-		
Positions	480.0	480.0	480.0	480.0	480.0	

State Controller Schedule County Budget Act January 2010 Financii	Special Districting Sources and	of Sacramento s and Other Age Uses by Budget Year 2016-17			Schedule 15
				- Regional Sanita NAL SANITATIO	
Detail by Revenue Category and Expenditure Object	2014-15 Actual	2015-16 Actual	2015-16 Adopted	2016-17 Recommended	2016-17 Adopted by the Board of Supervisors
1	2	3	4	5	6
Charges for Services	\$ 58,170,310	\$ 58,590,670	\$ 59,775,554	\$ 62,463,969	\$ 62,463,969
Total Revenue S	\$ 58,170,310	\$ 58,590,670	\$ 59,775,554	\$ 62,463,969	\$ 62,463,969
Salaries & Benefits	\$ 58,170,310	\$ 58,590,670	\$ 59,775,554	\$ 62,463,969	\$ 62,463,969
Total Financing Uses	\$ 58,170,310	\$ 58,590,670	\$ 59,775,554	\$ 62,463,969	\$ 62,463,969
Total Expenditures/Appropriations	\$ 58,170,310	\$ 58,590,670	\$ 59,775,554	\$ 62,463,969	\$ 62,463,969
Net Cost S	\$ -:	\$ -	\$ -	\$ -	\$

## **2016-17 PROGRAM INFORMATION**

BU: 3028000	Sac Regional Cour	nty Sanita	tion Distr	ict - Op	eratior	18					
A	appropriations Reimbursements	Federal Revenues	State Revenues Re	alignment	Pro 172	Fees	Other Revenues	Carryover	Net Cost	Positions	Vehicles
FUNDED											
Program No. and Title:	001 Operations										
	43,927,224 0	0	0	0	0	43,927,224	0	0	0	331.0	0
Program Type:	Mandated										
Countywide Priority:	1 Flexible Mandate	ed Countywid	e/Municipal o	or Financia	Obligati	ons					
Strategic Objective:	PS2 Keep the commu	nity safe from	environment	al hazards	and natur	al disasters	S				
Program Description:	Provide sanitation suppo County Sanitation District public health and the env	ct, including t									
Program No. and Title:	002 Internal Services										
	10,307,273 0	0	0	0	0	10,307,273	0	0	0	97.0	0
Program Type:	Mandated										
Countywide Priority:	1 Flexible Mandate	ed Countywid	e/Municipal o	or Financial	Obligati	ons					
Strategic Objective:	PS2 Keep the commu	nity safe from	environment	al hazards	and natur	al disaster	S				
Program Description:	Includes the Office of the Responsible for budget d training; records manage	levelopment a	nd monitoring	g; program	cost acco	unting; acc	counts paya	ıble/receival			11;
Program No. and Title:	003 Policy and Plann	ing									
	6,594,089 0	0	0	0	0	6,594,089	0	0	0	41.0	0
Program Type:	Mandated										
Countywide Priority:	1 Flexible Mandate	ed Countywid	e/Municipal o	or Financia	Obligati	ons					
Strategic Objective:	PS2 Keep the commu	nity safe from	environment	al hazards	and natur	al disasters	S				
Program Description:	Responsible for monitori optimize wastewater con research and technical su development and oversig	veyance and topport related	reatment; sust to environmen	ainability a	and "green	n" efforts; ds; rates ar	watershed and fees deve	management elopment; ar	programs;	scientifi	c
Program No. and Title:	004 Office of Finance	2									
	964,188 0	0	0	0	0	964,188	0	0	0	6.0	0
Program Type:	Mandated										
Countywide Priority:	1 Flexible Mandate	ed Countywid	e/Municipal o	or Financial	Obligati	ons					
Strategic Objective:	PS2 Keep the commu	•	•		-		s				
Program Description:	Responsible for financial financial reports; debt iss development of financial financial activities.	suance and ma	nagement; in	vestment m	anageme	nt; long-te	rm financia	l planning a	nd revenue	projection	ons;

## SACRAMENTO REGIONAL COUNTY SANITATION DISTRICT - SUMMARY 3028000

	Appropriations Reim	bursements	Federal Revenues	State Revenues	Realignment	Pro 172	Fees	Other Revenues	Carryover	Net Cost	Positions	Vehicles	
Program No. and Title	: <u>005</u>	f Public Affa	<u>irs</u>										
	671,195	0	0	0	0	0	671,195	0	0	0	5.0	0	
Program Type:	Mandated												
Countywide Priority:	1 Flexible	1 Flexible Mandated Countywide/Municipal or Financial Obligations											
Strategic Objective:	PS2 - Keep th	e community	safe from	m environn	nental hazards	and natura	l disasters	s					
Program Description:	customers, stak and internet-base	PS2 — Keep the community safe from environmental hazards and natural disasters  Provides internal and external communications and public affairs management. Responsible for education of and outreach to customers, stakeholders, Board of Directors, and policymakers. Implements communication strategies for projects; produces print and internet-based communications; facilitates media relations; oversees Proposition 218 activities; and coordinates public meetings, communications training, event planning, and strategic communications.											
FUNDED	62,463,969	0	0	0	0	0	62,463,969	0	0		<b>0</b> 480.	0 0	

# SACRAMENTO REGIONAL COUNTY SANITATION DISTRICT - OPERATIONS

#### SCHEDULE:

State Controller Schedule	County of Sacramento So						
County Budget Act	Special D						
January 2010	Financing Sources	and Uses by Budget Unit	by Object				
	Fiscal Year 2016-17						
			3028	000 - Regional Sanitatio	on District Operatir		
				261A - REGIONAL SA	ANITATION DISTRIC		
Detail by Revenue Category and Expenditure Object	2014-15 Actual	2015-16 Actual	2015-16 Adopted	2016-17 Recommended	2016-17 Adopted by the Board of		
1	2	3	4	5	Supervisors 6		
Charges for Services	\$41,646,070	\$42,014,564	\$42,166,073	\$43,927,224	\$43,927,22		
Total Revenue	\$41,646,070	\$42,014,564	\$42,166,073	\$43,927,224	\$43,927,2		
Salaries & Benefits	\$41,646,070	\$42,014,564	\$42,166,073	\$43,927,224	\$43,927,2		
Total Financing Uses	\$41,646,070	\$42,014,564	\$42,166,073	\$43,927,224	\$43,927,2		
Total Expenditures/Appropriations	\$41,646,070	\$42,014,564	\$42,166,073	\$43,927,224	\$43,927,2		
Net Cost	-	-	-	-			
Positions	332.0	332.0	332.0	331.0	331		

#### PROGRAM DESCRIPTION:

- The Department of Sacramento Regional County Sanitation District (Regional San) Operations
  provides staffing to support and carryout the mission and goals of the Regional San including
  construction, monitoring, repair and maintenance of district assets.
- The Sacramento Regional County Sanitation District (Regional San) is governed by a 17-member Board of Directors comprised of the Sacramento County Board of Supervisors; one representative each from the cities of Citrus Heights, Folsom, Rancho Cordova, and West Sacramento; one representative from Yolo County; five representatives from the City of Sacramento; and two representatives from the City of Elk Grove.
- Due to the increase in the number of seats to the District's Board of Directors from member jurisdictions, the Board is no longer a blended component of Sacramento County. As such, the county budget document reflects only the salary and benefit appropriations of the Regional San budget. All other appropriations are reflected in a separate Regional San budget document.

#### MISSION:

To protect public health and the environment through reliable and safe conveyance, treatment and disposal of all wastewater in the most cost effective manner possible now and in the future.

#### STAFFING LEVEL CHANGES FOR 2016-17:

• The following 9.0 FTE positions were added following the 2015-16 Budget Adoption through June 30, 2016:

### SACRAMENTO REGIONAL COUNTY SANITATION DISTRICT - OPERATIONS 3028000

## STAFFING LEVEL CHANGES FOR 2016-17 (CONT.): Engineering Technician Level 2......1.0 Water Quality Control System Technician .......1.0 Total 9.0 The following 10.0 FTE positions were deleted following the 2015-16 Budget Adoption through June 30, 2016: Senior Civil Engineer ......1.0 Assistant Engineer – Civil Level 2......1.0 Senior Engineering Technician......1.0 Total 10.0 The following 4.0 FTE positions were added as part of the 2016-17 Approved Recommended and Adopted Budgets (this includes any position additions approved between hearings): **Total** 4.0 The following 4.0 FTE positions were deleted as part of the 2016-17 Approved Recommended and Adopted Budgets (this includes any position deletions approved between hearings): Treatment Plant Operator IV ......1.0 Sanitation District Senior Business Analyst......1.0 Total 4.0

State Controller Schedule	County of Sacramento Schedule 15						
County Budget Act	Special Districts and Other Agencies						
January 2010	Financing Sources and Uses by Budget Unit by Object						
	Fiscal Year 2016-17						
			3028500. 3028	510, 3028650, & 302866	i0 - Internal Servic		
				261A - REGIONAL SANITATION DISTRIC			
Detail by Revenue Category and Expenditure Object	2014-15 Actual	2015-16 Actual	2015-16 Adopted	2016-17 Recommended	2016-17 Adopted by the Board of Supervisors		
1	2	3	4	5	6		
Charges for Services	\$8,858,545	\$8,841,832	\$9,570,719	\$10,307,273	\$10,307,2		
Total Revenue	\$8,858,545	\$8,841,832	\$9,570,719	\$10,307,273	\$10,307,2		
Salaries & Benefits	\$8,858,545	\$8,841,832	\$9,570,719	\$10,307,273	\$10,307,2		
Total Financing Uses	\$8,858,545	\$8,841,832	\$9,570,719	\$10,307,273	\$10,307,2		
Total Expenditures/Appropriations	\$8,858,545	\$8,841,832	\$9,570,719	\$10,307,273	\$10,307,2		
Net Cost	-	-	-	-			
Positions	97.0	97.0	97.0	97.0	9		

#### PROGRAM DESCRIPTION:

- The Department of Internal Services provides consolidated administrative functions throughout the Sanitation Districts Agency. The Department is responsible for fiscal; administration; payroll and personnel; information technology; records management; training; and purchasing and stores.
- The Sacramento Regional County Sanitation District (Regional San) is governed by a 17-member Board of Directors comprised of the Sacramento County Board of Supervisors; one representative each from the cities of Citrus Heights, Folsom, Rancho Cordova, and West Sacramento; one representative from Yolo County; five representatives from the City of Sacramento; and two representatives from the City of Elk Grove.
- The Sacramento Area Sewer District (SASD) is governed by a Board of Directors comprised of the Sacramento County Board of Supervisors and one representative each from the cities of Citrus Heights, Elk Grove, Folsom, Rancho Cordova, and Sacramento.
- Due to the increase in the number of seats to both Districts' Board of Directors from member jurisdictions, the Boards are no longer a blended component of Sacramento County. As such, the county budget document reflects only the salary and benefit appropriations of the departmental budget. All other appropriations are reflected in separate Regional San and SASD budget documents.

#### MISSION:

To provide support services for Regional San and SASD in the following areas of: fiscal; administration; payroll and personnel; information technology; records management; training; purchasing and stores.

## **STAFFING LEVEL CHANGES FOR 2016-17:**

•	The following 2.0 FTE positions were added following the 2015-16 Bu June 30, 2016:	udget Adoption thr	ough
	Principal Civil Engineer		1.0
	Administrative Services Officer 1		1.0
	Т	otal	2.0
•	The following 2.0 FTE positions were deleted following the 2015-16 Budgue 30, 2016:	udget Adoption thr	ough
	Administrative Services Officer 2		1.0
	Business Citizen Assist Representative Level 2		<u>1.0</u>
	7	otal	2.0

	Schedule 15		unty of Sacramento	State Controller Schedule	
		es .	istricts and Other Agenci	County Budget Act	
		by Object	and Uses by Budget Unit	Financing Sources	anuary 2010
			Fiscal Year 2016-17	F	
olicy and Plannir	3028410 and 3028440 -				
TATION DISTRIC	261A - REGIONAL SA				
2016-17	2015 17	2045.46	2045.46	2014.15	David David
Adopted by					, , ,
the Board of Supervisors	Recommended	Adopted	Actual	Actual	and Expenditure Object
6	5	4	3	2	1
\$6,594,08	\$6,594,089	\$6,442,459	\$6,171,529	\$6,102,822	Charges for Services
\$6,594,08	\$6,594,089	\$6,442,459	\$6,171,529	\$6,102,822	Total Revenue
\$6,594,08	\$6,594,089	\$6,442,459	\$6,171,529	\$6,102,822	Salaries & Benefits
\$6,594,08	\$6,594,089	\$6,442,459	\$6,171,529	\$6,102,822	Total Financing Uses
\$6,594,08	\$6,594,089	\$6,442,459	\$6,171,529	\$6,102,822	Total Expenditures/Appropriations
	-	-	-	-	Net Cost
41.	41.0	40.0	40.0	40.0	Positions
1	\$6,594,089 \$6,594,089 \$6,594,089 \$6,594,089	\$6,442,459 \$6,442,459 \$6,442,459 \$6,442,459 \$6,442,459	\$6,171,529 \$6,171,529 \$6,171,529 \$6,171,529 \$6,171,529	\$6,102,822 \$6,102,822 \$6,102,822 \$6,102,822 \$6,102,822	Charges for Services  Total Revenue  Salaries & Benefits  Total Financing Uses  Total Expenditures/Appropriations

#### PROGRAM DESCRIPTION:

- The Department of Policy and Planning provides support to the Sacramento Regional County Sanitation District (Regional San) and the Sacramento Area Sewer District (SASD) to monitor, advocate, and engage in the state and federal regulatory process. The Department is also responsible for the Master Plan updates; sustainability efforts; source control programs; and source reduction programs for both Regional San and SASD.
- The Sacramento Regional County Sanitation District (Regional San) is governed by a 17-member Board of Directors comprised of the Sacramento County Board of Supervisors; one representative each from the cities of Citrus Heights, Folsom, Rancho Cordova, and West Sacramento; one representative from Yolo County; five representatives from the City of Sacramento; and two representatives from the City of Elk Grove.
- The Sacramento Area Sewer District (SASD) is governed by a Board of Directors comprised of the Sacramento County Board of Supervisors and one representative each from the cities of Citrus Heights, Elk Grove, Folsom, Rancho Cordova, and Sacramento.
- Due to the increase in the number of seats to the Districts' Board of Directors from member jurisdictions, the Boards are no longer a blended component of Sacramento County. As such, the county budget document reflects only the salary and benefit appropriations of the departmental budget. All other appropriations are reflected in separate Regional San and SASD budget documents.

#### MISSION:

To monitor, advocate, and directly engage in the state and federal regulatory process to protect public health and the environment in the most cost effective manner possible now and in the future.

#### **STAFFING LEVEL CHANGES FOR 2016-17:**

• The following 1.0 FTE positions were added following the 2015-16 Budget Adoption through June 30, 2016:

Business Citizen Assist Representative Level 2		<u>1.0</u>
	Total	1.0

## **OFFICE OF DISTRICTS' FINANCE**

#### SCHEDULE:

State Controller Schedule	Co	Schedule 15			
County Budget Act	Special D				
lanuary 2010	Financing Sources	and Uses by Budget Uni	t by Object		
,	-	Fiscal Year 2016-17			
				30386	00 - Office of Financ
				261A - REGIONAL SA	
				ZOTA - NEGIONAL SI	2016-17
Detail by Revenue Category and Expenditure Object	2014-15 Actual	2015-16 Actual	2015-16 Adopted	2016-17 Recommended	Adopted by the Board of Supervisors
1	2	3	4	5	6
Charges for Services	\$976,786	\$929,605	\$949,674	\$964,188	\$964,18
Total Revenue	\$976,786	\$929,605	\$949,674	\$964,188	\$964,18
Salaries & Benefits	\$976,786	\$929,605	\$949,674	\$964,188	\$964,18
Total Financing Uses	\$976,786	\$929,605	\$949,674	\$964,188	\$964,18
Total Expenditures/Appropriations	\$976,786	\$929,605	\$949,674	\$964,188	\$964,18
Net Cost	-	-	-	-	
Positions	6.0	6.0	6.0	6.0	6.

#### **PROGRAM DESCRIPTION:**

- The Office of Districts' Finance provides financial and debt management support to the Sacramento Regional County Sanitation District (Regional San) and the Sacramento Area Sewer District (SASD) and is responsible for the preparation of the Comprehensive Annual Financial Reports, grant reporting and other financial reporting; issuing and monitoring bonds; revenue projection and analysis; and financial compliance and auditing, including budget review and analysis.
- The Sacramento Regional County Sanitation District (Regional San) is governed by a 17-member Board of Directors comprised of the Sacramento County Board of Supervisors; one representative each from the cities of Citrus Heights, Folsom, Rancho Cordova, and West Sacramento; one representative from Yolo County; five representatives from the City of Sacramento; and two representatives from the City of Elk Grove.
- The Sacramento Area Sewer District (SASD) is governed by a Board of Directors comprised of the Sacramento County Board of Supervisors and one representative each from the cities of Citrus Heights, Elk Grove, Folsom, Rancho Cordova, and Sacramento.
- Due to the increase in the number of seats to the Districts' Board of Directors from member jurisdictions, the Boards are no longer a blended component of Sacramento County. As such, the county budget document reflects only the salary and benefit appropriations of the budget. All other appropriations are reflected in separate Regional San and SASD budget documents.

#### MISSION:

To provide financial support to Regional San and SASD.

## **OFFICE OF PUBLIC AFFAIRS**

#### SCHEDULE:

State Controller Schedule	County of Sacramento Sched						
County Budget Act	Special Districts and Other Agencies						
January 2010	Financing Sources	and Uses by Budget Unit	by Object				
	F	Fiscal Year 2016-17					
				3028670 - Of 261A - REGIONAL SA	fice of Public Affairs		
Detail by Revenue Category and Expenditure Object	2014-15 Actual	2015-16 Actual	2015-16 Adopted	2016-17 Recommended	2016-17 Adopted by the Board of Supervisors		
1	2	3	4	5	6		
Charges for Services	\$586,087	\$633,140	\$646,629	\$671,195	\$671,195		
Total Revenue	\$586,087	\$633,140	\$646,629	\$671,195	\$671,195		
Salaries & Benefits	\$586,087	\$633,140	\$646,629	\$671,195	\$671,19		
Total Financing Uses	\$586,087	\$633,140	\$646,629	\$671,195	\$671,19		
Total Expenditures/Appropriations	\$586,087	\$633,140	\$646,629	\$671,195	\$671,19		
Net Cost	-	-	-	-	-		
Positions	5.0	5.0	5.0	5.0	5.0		

#### PROGRAM DESCRIPTION:

- The Office of Public Affairs provides communication support to the Sacramento Regional County Sanitation District (Regional San) and the Sacramento Area Sewer District (SASD) for construction projects; print and web based materials for internal and external audiences; media relations; public outreach and education programs; event management; and strategic planning.
- The Sacramento Regional County Sanitation District (Regional San) is governed by a 17-member Board of Directors comprised of the Sacramento County Board of Supervisors; one representative each from the cities of Citrus Heights, Folsom, Rancho Cordova, and West Sacramento; one representative from Yolo County; five representatives from the City of Sacramento; and two representatives from the City of Elk Grove.
- The Sacramento Area Sewer District (SASD) is governed by a Board of Directors comprised of the Sacramento County Board of Supervisors and one representative each from the cities of Citrus Heights, Elk Grove, Folsom, Rancho Cordova, and Sacramento.
- Due to the increase in the number of seats to the Districts' Board of Directors from member jurisdictions, the Boards are no longer a blended component of Sacramento County. As such, the county budget document reflects only the salary and benefit appropriations of the budget. All other appropriations are reflected in separate Regional San and SASD budget documents.

#### MISSION:

To provide communication support to the Regional San and the SASD.